AGENDA

HEMET – SAN JACINTO WATERMASTER BOARD OF DIRECTORS

February 27, 2017 3:00 pm EMWD - Board Room 2270 Trumble Road, Perris, CA 92750

CALL TO ORDER

PLEDGE OF ALLEGIANCE

ROLL CALL

I. PUBLIC COMMENTS

Any person may address the Board on any subject within the Watermaster's jurisdiction which is not on the agenda. However, any non-agenda matter that requires action will be referred to staff for a report and action at a subsequent Board meeting. Any person may also address the Board on any agenda matter at the time that matter is discussed, prior to Board action.

II. ADDITIONS/DELETIONS TO THE AGENDA

III. REPORTS

The following agenda items are reports. They are placed on the agenda to provide information to the Board and public. There is no action called for in these items.

- A. Board Member Comments/Questions/Reports
 - Rules and Regulations Committee February 7, 2017, and February 22, 2017.
 - Reserves and Investments Committee TBD
- B. Advisor Report
- C. Legal Counsel Report
- D. Treasurer Report

IV. CONSENT CALENDAR

A. Approval of Minutes – November 28, 2016 Regular Board Meeting.

Recommendation: Adopt a motion to approve item A on the Consent Calendar.

Consent Calendar items are expected to be routine and non-controversial and are to be acted upon by the Board at one time without discussion. If any Board member, staff member, or interested person requests that an item be removed from the Consent Calendar, it will be removed from the Consent Calendar for separate action.

V. ACTION ITEMS

The following items call for discussion and possible action by the Board. These items are placed on the Agenda so that the Board may discuss and possibly take action on the items if the Board desires.

- A. Election of Officers Election of Officers per Rules & Regulations Section 2.0
- B. <u>2016 Financial Audit</u> Presentation by Squarmilner Certified Public Accountants and Financial Advisors Summarizing 2016 Audit Findings and Recommendations. *Recommendation*: Adopt a motion to Receive and submit the 2016 Financial Audit Report as part of the Watermaster 2016 Annual Report to the Court.
- C. <u>Groundwater Storage Change Calculations</u> Presenting estimated groundwater storage changes between 2015 and 2016 using the methodology used in the previous year. *Recommendation*: Receive and file estimated storage change between the years 2015 and 2016, and authorized the Advisor to submit required information to the Department of Water Resources as part of the Water code 10720.8 requirements.
- D. <u>Corrections to the Unused Soboba Imported Water</u> Review of the 2015 Carry-over Credits and inclusion of the Soboba Golf Course productions in the calculations. *Recommendation*: Revise Carry-over Credit accounts by inclusion of the Soboba Golf Course productions in the Unused Soboba Imported Water calculations.
- E. <u>2016 Annual Report</u> Presentation to summarize 2016 Annual Report. *Recommendation*: Adopt a motion to receive and file the 2016 Annual Report with the Court and Department of Water Resources after accommodating any additional comments from Legal Counsel and Technical Advisory Committee.
- F. 2016 In-lieu Agreement Cost Increase Explanation of why the actual cost for the inlieu agreement was different than the invoiced amount.

 Recommendation: Authorize Advisor to process the In-lieu Agreement invoice for \$185,919.25 which is \$29,919.25 above the budgeted amount of \$156,000.

VI. INFORMATIONAL ITEMS/CORRESPONDENCE

- A. <u>Santa Ana River Conservation and Conjunctive Use Project</u> Status of the proposed conjunctive use project by EMWD.
- B. <u>Status of the Soboba Imported Water Recharge</u> Presentation by EMWD, on the status of the Soboba Imported Water deliveries and recharge at the Grant Avenue and IRRP ponds.
- C. <u>Future Agenda Items</u> If Board Members have items for consideration at a future Board Meeting, please state the agenda item to provide direction to the Advisor.
- VII. CLOSED SESSION NONE
- VIII. ADJOURNMENT

Next Regular Board of Directors Meeting
May 22, 2017 at 3:00 pm. at:
Eastern Municipal Water District Board Room
2270 Trumble Road, Perris, CA 92750

Upon request, this agenda will be made available in appropriate alternative formats to persons with disabilities, as required by Section 202 of the Americans With Disabilities Act of 1990. Any person with a disability who requires a modification or accommodation in order to participate in a meeting should direct such a request to the Watermaster Executive Assistant at 714-707-4787, at least 48 hours before the meeting, if possible.

Pursuant to Government Code Section 54957.5, any writing that (a) is a public record; (b) relates to an agenda item for an open session of a regular meeting of the Watermaster Board of Directors; and (c) is distributed less than 72 hours prior to that meeting, will be made available for public inspection at the time the writing is distributed to the Board of Directors. Any such writing will be available for public inspection at Watermaster's office located at 2270 Trumble Road, Perris, CA 92750.



1295 Corona Pointe Court, Suite 104, Corona CA 92879 • Telephone: (714) 707-4787

Watermaster Board To:

Hemet-San Jacinto Watermaster Board of Directors

Chair Linda Krupa

Board Treasurer From:

Vice-Chair Rick Hoffman

February 27, 2017 Date:

Secretary-Treasurer

Philip E. Paule

Board Members

Andrew Kotyuk Bruce Scott

Board Alternates

Todd Foutz Scott Miller Steven A. Pastor Randy A. Record Vacant

Advisor

Behrooz Mortazavi

Legal Counsel Lagerlof, Senecal, Gosney & Kruse

The Board Treasurer has reviewed and approved the following account information:

Total Cash and Investments as of January 31, 2017	\$1,148,075.68
---	----------------

Revenues for November 1, 2016 - January 31, 2017:

City of Hemet		\$ 42,750.00
City of San Jacinto		\$ 20,565.00
LHMWD		\$110,310.00
EMWD		\$114,135.00
	Total Received	\$287,760.00

Payments for November 1, 2016 – January 31, 2017:

Water Resources Engineers (11/2 & 12/1/16)	\$ 41,030.73
L, S, G &K (12/2/16)	\$ 6,966.00
Spatial Wave (11/4/16)	\$ 5,000.00
Bell Bookkeeping (11/7 & 12/5/16)	\$ 750.00
Total Payments	\$ 53,746.73

Cash Flow for November 1, 2016 – January 31, 2017: (\$234,013.27)

Other Income/Expense for November 1, 2016 – January 31, 2017:

Savings Interest \$ 363.04 Other Expense/Fees 0.00

Total Other Income/Expense 363.04

Total Cash and Investments as of January 31, 2017 \$ 1,382,451.99

Pending Receivables:

None

Total Pending Receivables

\$0

Pending Payments:

Water Resources Engineers (12/13 & 1/27/17) \$ 21,640.64 L, S, G & K (12/9/16, 9/9 & 1/17/17) \$ 2,130.00 EMWD (1/27/17) \$ 185,919.25 Squarmilner (1/30/17) \$ 4,500.00 Bell Bookkeeping (11/30 & 12/23/16) \$ 500.00

Total Pending Payments

\$ 214,689.89

2015 Budget Items	Allocations	Commitments (As of January 31, 2017)
In-Lieu Program Agreement	\$182,000.00	\$ 154,255.44
EMWD/Watermaster Support Services		
Groundwater Monitoring Program	\$146,100.00	\$118,245.33
Soboba Gravel Pit Project		
Dewatering (Cancelled due to Drought)	\$ 35,000.00	
De-silting (Cancelled due to Drought)	\$112,500.00	
Organization Operation & Management		
Financial Support Services	\$ 12,000.00	\$ 7,200.00
Legal Counsel Contract	\$ 33,000.00	\$ 17,709.50
Advisor Contract	\$160,000.00	\$159,903.69
Administrative Support	\$ 21,500.00	\$ 9,006.53
Insurance; Office Supplies & Other Direct Costs	\$ 10,000.00	\$ 6,405.00
Database/Mapping Application Maintenance	\$ 5,250.00	\$ 5,250.00
Additional Projects/Activities		
Monitoring Program Enhancement Project	DWR	
Database/Mapping Application Report Enhancement (Cancelled)	\$8,000.00	
Website Application Development (Cancelled)	\$5,000.00	
TOTALS	\$569,850.00	\$477,975.49

2016 Budget Items	Allocations	Revised Budget (May 16, 2016)	Commitments (As of January 31, 2017)
In-Lieu Program Agreement	\$156,000	\$156,000	
EMWD/Watermaster Support Services			
Groundwater Monitoring Program	\$148,000	\$150,000	\$ 68,438.55
Soboba Gravel Pit Project			
Dewatering	\$ 49,000	\$ 0	
De-silting	\$ 0	\$ 0	
Organization Operation & Management			
Financial Support Services	\$ 9,000	\$ 9,000	\$ 7,500.00
Legal Counsel Contract	\$ 30,000	\$ 30,000	\$ 23,667.51
Advisor Contract	\$160,000	\$160,000	\$159,972.36
Administrative Support	\$ 12,000	\$ 12,000	\$ 12,376.00
Insurance; Office Supplies & Other Direct Costs	\$ 7,500	\$ 7,500	\$ 7,255.51
Database/Mapping Application Maintenance	\$ 5,250	\$ 5,250	\$ 5,000.00
Additional Projects/Activities			
Monitoring Program Enhancement Project	DWR	DWR	
Construction of One Monitoring Well	\$300,000	\$ 0	
Develop Field Data Validation Application	\$ 10,000	\$ 10,000	
TOTALS	\$886,750	\$539,750	\$ 284,209.93

2017 Budget Items	Allocations	Revised Budget	Commitments (As of January 31, 2017)
In-Lieu Program Agreement	\$189,000		
EMWD/Watermaster Support Services			
Groundwater Monitoring Program	\$156,220		
Video Inspection of Well Casings	\$60,000		
Soboba Gravel Pit Project			
Dewatering	\$ 57,600		
Organization Operation & Management			
Financial Support Services	\$ 10,500		
Legal Counsel Contract	\$ 35,000		
Advisor Contract	\$170,000		
Administrative Support	\$ 14,000		
Insurance; Office Supplies & Other Direct Costs	\$ 7,500		
Database/Mapping Application Maintenance	\$ 5,250		
Additional Projects/Activities			
Storage Project Evaluation	\$100,000		
TOTALS	\$805,070		

Storage Change Estimates Spring 2015 to Spring 2016

Watermaster Board Meeting February 27, 2017

Sustainable Groundwater Management Act Requirement (Water Code Section 10720.8)

Watermaster shall provide the following information to the Department of Water Resource:

- Groundwater elevation data;
- Aggregated groundwater extraction data;
- Surface water supply used for/available for use for groundwater recharge or in-lieu use;
- · Total water use;
- · Change in groundwater storage; and
- The annual report submitted to the Court.

Watermaster Methodology

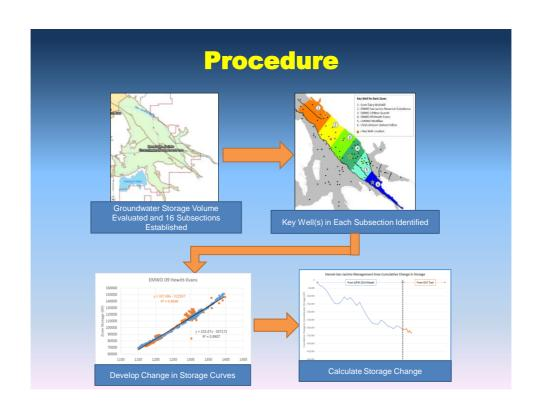
Use the 2014 San Jacinto Groundwater Flow Model (SJFM-2014) information

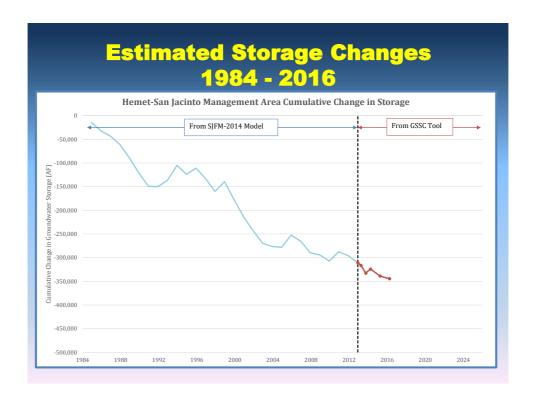
&

Water level data collected as part of the annual Monitoring Program

to

Calculate the storage change in the Hemet-San Jacinto Management Area





	Storage Changoposed Methodo		,
Area	Time Period	Estima Storage Cl (AF	hanges
Management Area	January 1984 - December 2012	- 3	10,458
Management Area	January 1984 - Spring 2016	- 3	44,451
Management Area	January 2013 - Spring 2016	-	33,993
Management Area	Spring 2015 - Spring 2016	-	5,717
San Jacinto Upper Pressure GMZ	Spring 2015 - Spring 2016	- 3,024	
Hemet North GMZ	Spring 2015 - Spring 2016	- 172	
Hemet South GMZ	Spring 2015 - Spring 2016	- 1,489	
Canyon GMZ	Spring 2015 - Spring 2016	- 1,032	
GMZ = Groundwater Management	Zone		

Recommendation

- Include Storage Change estimates in the Annual Report filings with the Court.
- File the Annual Report Information (including Storage Changes) with DWR as part of the Sustainable Groundwater Management Act requirements.



Unused Soboba Imported Water Corrections

Watermaster Board Meeting February 27, 2017

	Background Information
Date/Event	Activities
June 2012	Start of the Soboba Imported Water recharge.
April 2013	Hemet-San Jacinto Watermaster is formed.
2013 Annual Report	First Watermaster Annual Report. Unused Soboba Imported Water calculations included Soboba Golf Course productions.
2014 & 2015 Annual Reports	Unused Soboba Imported Water calculations did not include Soboba Golf Course productions.
August 2016	EMWD/LHMWD/City of San Jacinto requested Unused Soboba Imported Water calculations be revised. Watermaster Board requested Soboba Settlement Parties to meet and provide feedback.
November 2016	Soboba Settlement Parties met, and Watermaster Counsel was asked to attend. Watermaster Counsel reported to the Watermaster Board.
February 2017	EMWD and LHMWD TAC Representatives recommended inclusion of the Soboba Golf Course productions in the Unused Soboba Imported Water calculations.

Public Agencies Carry-Over Credits As of December 31, 2015 (All Values in AF)

Part of The May 16, 2016 Carry-over Credit Board Presentation

Agency	Pre 2012 Recharge Rights	Total Unused SbT Imported Water *	Total Unused Adjusted BPR	Totals	Future MWD Deliveries to Cover Commitments
City of Hemet	0	3,697	4,706	8,403	2,196
City of San Jacinto	0	2,434	3,105	5,539	1,401
EMWD	6,694	265	7,319	14,277	3,777
LHMWD	0	1,793	2,063	3,856	3,833
Totals	6,694	8,189	17,193	32,075	11,207

Allocations may change based on revisions to 2013-2015 deliveries towards Soboba usage. Above table does not include Soboba groundwater production from Soboba Golf Course wells.

BPR = Base Production Rights

SbT = Soboba Tribe

Soboba Tribe Production

Year	Soboba Production Used in Previous Calculations	Soboba Production (including Golf Course Wells)	Additional SbT Production for 2012 to 2015 (*)
2012	1,144	1,820	320
2013	1,036	1,674	174
2014	1,165	1,689	189
2015	1,049	1,622	122
Totals	4,394	6,805	805

Soboba Golf Course productions were not included in the 2015 Annual Report Carry-over calculations. The 2016 Annual Report Carry-over accounts will be corrected to include past Soboba Golf Course productions.

Corrections to the Unused Soboba Imported Water by Inclusion of the Soboba Golf Course Productions

Agency	Unused Soboba Tribe Imported Water Corrections for 2012-2015
City of Hemet	-158
City of San Jacinto	-101
EMWD	-271
LHMWD	-275
Total	-805

Recommendation

Revise Carry-over Credit accounts by inclusion of the Soboba Golf Course productions in the Unused Soboba Imported Water calculations.

This recommendation is supported by:

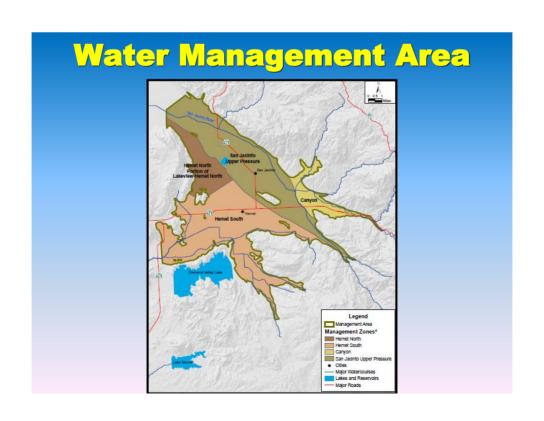
- EMWD, LHMWD, and City of San Jacinto's August 2016 request;
- November 2016 Watermaster Counsel Feedback; and
- The Settlement Parties' TAC Representatives Concurrence.



Hemet-San Jacinto Groundwater Management Area 2016 Annual Report

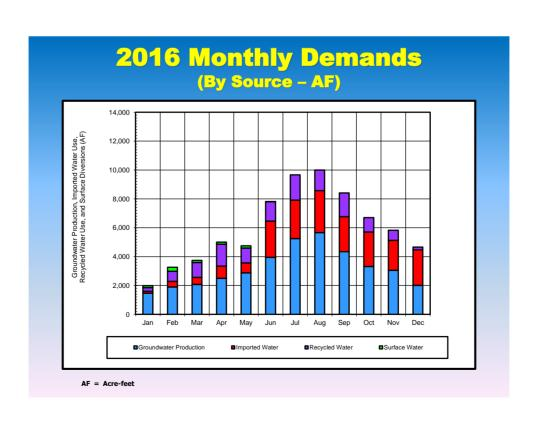
Watermaster Board Meeting

February 27, 2017

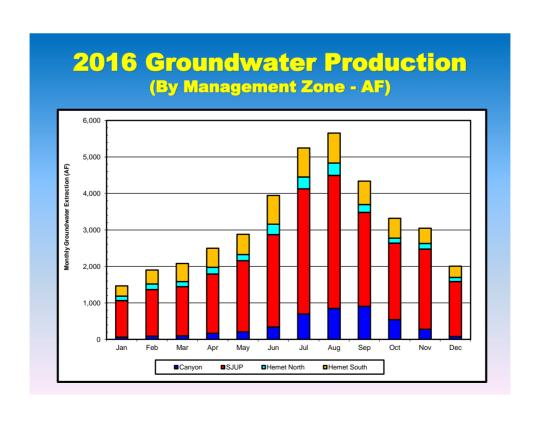


2016 Annual Report Table of Contents

- Executive Summary
- Introduction
- Management Plan Activities
- Current Water Supply
- Projected Demands Update
- Monitoring, Data Compilation, and Evaluation
- 2016 Financial Considerations
- Tables/Figures/Maps
- Appendices
 - Board Minutes, and TAC Meeting Notes
 - Agreements/Resolutions/Task Orders
 - References



	mage	ment	Zone	Sou	irce o	f Supp	oly – /	AFY)
20	16	EMWD	LHMWD	City of Hemet	City of San Jacinto	Private Property Owners	Soboba Tribe	Totals
	Canyon	977	1,198	0	0	1,006	1,126	4,30
	SJUP	4,900	5,679	371	2,157	6,108	542	19,75
Ground- water	Hemet North	0	0	0	0	2,344	0	2,34
	Hemet South	294	267	3,260	0	2,735	0	6,550
Groundwater From IRRP Wells		3,585	1,624	222	0	0	0	5,431
Total Groundwater		9,756	8,768	3,853	2,157	12,193	1,668	38,395
Surface Water - SJ River		0	859	0	0	0	0	859
In-lieu F	Recharge	0	0	0	0	0	0	(
•	d Water by EMWD	1,545	0	0	0	0	0	1,545
Imported Raw Water		283	5,288	0	0	167	0	5,738
Recycled Water		0	0	0	0	8,866	0	8,866
In-Lieu Recycled Water		0	0	0	0	3,753	0	3,75
To	tals	11,584	14,915	3,853	2,157	24,979	1,668	59,156



Growth Projections(By Entity – AFY)

Entity / Year	2020	2025	2030	2035	2040
EMWD	13,000	14,400	15,700	17,000	18,200
LHMWD	16,475	16,969	17,486	18,035	N/A
City of Hemet	4,860	4,960	5,040	5,110	5,150
City of San Jacinto	3,113	3,271	3,438	3,614	3,792
Totals	37,448	39,600	41,664	43,759	N/A

2016 Monitoring Program Results

(By Management Zone)

	Number of	Number of Wells	Minimum	Maximum
Management Zone	Wells Measured	Measured	Depth to	Depth to
	Spring	Fall	Water (ft)	Water (ft)
Canyon	25	23	8.2	298.8
S.J. Upper Pressure	87	85	30.8	616.1
Hemet North (partial)	24	21	155.7	277.8
Hemet South	57	58	19.6	400.1
Totals	193	187	8.2	616.1

Management Zone	No. of Wells	TD	S (mg/L)	NO ₃ -N (mg/L)		
Wallagement Zone	Sampled	High	Low	High	Low	
Canyon	17	1,100	190	17.0	< 0.10	
S.J. Upper Pressure	49	5,100	150	37.0	< 0.10	
Hemet North (partial)	24	1,000	340	9.0	< 0.10	
Hemet South	27	1,400	170	42.0	< 0.10	
Summary	117	5,100	150	42.0	<0.1	

2016 Monitoring Program Other Related Information (River Diversion)

Agency	Diversion Points	Diversions (AF)
	Lake Hemet	0
1118418475	South Fork	0
LHMWD	North Fork	789
	Strawberry Creek	70
EMWD	Grant Avenue	515
	Total	1,374

	Description		Origin	nal Budget		Revis	ed Budget
Agreements (In-lieu F	rogram)			\$ 156,000			\$ 156,000
EMWD Support (Grou	indwater Monitoring Program)			\$ 148,000			\$ 150,000
Gravel Pit Cleanup Pr	oject			\$ 49,000			\$ 0
Organization Operati	ons & Management			\$ 223,750			\$ 223,750
	Financial Support	Services	\$ 9,000		\$ 9,	.000	
	Legal Counsel	Services	\$ 30,000		\$ 30	,000	
	Advisor	Services	\$ 160,000		\$ 160	0,000	
	Administrative Support	Services	\$ 12,000	l	\$ 12	,000	
Insura	nce; Office Supplies; and Other Dire	ct Costs	\$ 7,500		\$ 7	,500	
Database/Mapping Application Maintenance		\$ 5,250		\$ 5,	250		
Additional Projects/A	ctivities			\$ 310,000			\$ 10,000
	Monitoring Program Enhancement	Project	DWR		DV	VR	
	Construction of One Monitor		\$ 300,000		\$	-	
	Develop Field Data Validation App		\$10,000		\$10,		
	Total Bu	ıdget		l \$ 886,750			\$ 539,750
	Adjusted Base Production Rights (AF)		Productions * (AF)	Production subjection Assessment (A		Tota	l Assessment (\$)
ity of Hemet	5,199		3,631	2,731			\$ 81,940
ty of San Jacinto	3,383		2,157	1,257			\$ 37,710
MWD	8,758		6,171	4,171			\$ 125,140
HMWD	8,649		7,144	7,144			\$ 214,320
Totals	25,989	1	19,103	15,303			459,110

2016 Unused Soboba Water

Carry-over Credits (as of December 31, 2016)

	Pre 2012	* Total Unused	Total Unused	Totals as	Future MWD
Agamay	Recharge	SbT Imported	Adjusted BPR	Totals as of Dec 31,	Deliveries to
Agency	Rights as of	Water as of Dec	(AF) as of Dec	2016	Cover
	Dec. 31, 2016	31, 2016	31, 2016	2010	Obligations
City of Hemet	0	5,766	6,274	12,039	1,186
City of San Jacinto	0	3,894	4,331	8,225	756
EMWD	4,694	616	11,905	17,215	2,039
LHMWD	0	4,164	3,568	7,732	2,069
Totals	4,694	14,440	26,078	45,212	6,050
`					

* Total Unused Soboba Imported Water is corrected to include Soboba Tribe Golf Course Production.

BPR = Base Production Rights SbT = Soboba Tribe

Recycled Water & In-lieu Program Activities

In-Lieu Program Participants	Pre 2016 Deliveries (AF)	2016 Recycled Water Deliveries (AF)	2016 In-lieu Deliveries with Subsidy (AF)	Cost for In-lieu Program for 2016
Scott Brothers Dairy	14,522	1,640	878	\$43,341
Rancho Casa Loma	25,257	4,216	2,875	\$142,578
Totals	39,779	5,856	3,753	\$185,919

Management Zone	Recycled Water Use (AF)
Canyon	0
S.J. Upper Pressure	6,776
Hemet North (partial)	2,596
Hemet South	3,247
Totals	12,619

Class B Participants Carry-Over Credits (as of December 31, 2016)

	Legal Owner Name	Prorata Allocati ons	Total Production Below Allocations as of December 2015	2016 Producti on	Total Prod. Below Allocations as of Dec. 2016	Total Prod. Above Allocations as of Dec. 2016
	Cordero Family Trust	1398	2141	509	3030	
◁	ថា Dairy	104	42	149		2.5
	Gless Trust Pt.	588	1087	77	1598	
	Gless Family Trust	1505	2780	197	4088	
ı	Olsen Robert D & Olsen Elva I.	14	7	8	13	
	Olsen Citrus LLC	37	18	22	34	
	Arlington Veterinary Laboratories Inc.	105	52	62	95	
	Oostdam Peter G & Jacoba M & John P					
	& Margie K.	259	572	97	734	
ı	San Jacinto Fund LLC	596	1788	0	2384	
	Record Randolph A & Record Anne M.	46	126	0	171	
	Sybrandy Investment Co. LP	1182	2310	370	3122	
	Boersma Eric & D Family Trust	195	798	167	826	
	Curci San Jacinto Investors LLC	260	780	0	1040	

Class B Participants Carry-Over Credits (as of December 31, 2016) (Cont.)

Legal Owner Name	Prorata Allocati ons	Total Production Below Allocations as of December 2015	2016 Producti on	Total Prod. Below Allocations as of Dec. 2016	Total Prod. Above Allocations as of Dec. 2016
Nuevo Dev Co. LLC	151	453	0	604	
Security Title Insurance Co.	1	0	0	0	
Lauda Family Ltd Partnership	3299	1192	696	1045	
Lauda Bertrand & Lauda Erma J.	147	53	31	47	
Rancho Diamante Inv.	92	226	0	318	
Diamante Rancho	50	123	0	173	
San Jacinto Spice Ranch Inc.	265	726	0	991	
Scott Ag Property	1755	449	128	1198	
Vandam Donald Dick and Vandam					
Frances L.	531	798	121	1209	
Vandam Glen A and Vandam Jennifer					
A.	139	325	49	415	
Velde Children Trust & Pastime Lake					
Inv. (Combined)	357	115	359	114	

2016 Watermaster Related Meetings and Agreements

Technical Advisory Committee Meetings:

- February 8, 2016
- May 9, 2016
- August 8, 2016
- September 27, 2016 (Special)
- November 9, 2016
- November 10, 2016 (Special)
- November 14, 2016

Watermaster Board Meetings:

- February 22, 2016
- May 16, 2016

- August 22, 2016
- November 28, 2016

Watermaster Agreement(s):

- Hemet-San Jacinto Watermaster Support Services:
 - √ Task Order No. 8 Water Resources Monitoring Program Support for 2016

2016 Watermaster Resolutions

- Resolution No. 9.2 Setting the Administrative Assessment for 2017 at \$30 per AF
- Resolution No. 10.2 Setting Adjusted Base Production Reduction for May 2017 – April 2018 at 7 percent

Recommendation

Receive and File the 2016 Annual Report with the Court after accommodating comments from Technical Advisory Committee

2016 In-lieu Agreement Cost Increase

Watermaster Board Meeting February 27, 2017

EMWD Recycled Water Rate Changes

	Winter Rate (\$/AF)	Summer Rate (\$/AF)	Subsidized Rate (\$/AF)	Percent Changes
7/1/2012 - 6/30/2013	\$55.00	\$93.75	\$38.75	
7/1/2013 - 9/30/2014	\$57.00	\$97.50	\$40.50	4.5%
10/1/2014 - 9/30/2015	\$62.70	\$107.25	\$44.55	10.0%
10/1/2015 - 9/30/2016	\$68.97	\$117.98	\$49.01	10.0%
10/1/2016 - 9/30/2017	\$75.87	\$129.78	\$53.91	10.0%

In-lieu Activities 2013-2016

Calendar Year	In-lieu Usage (AF)	In-lieu Agreement Cost (\$)
2013	3985	\$ 158,849
2014	4129	\$ 169,224
2015	3416	\$154,255
2016	3753	\$185,919

2016 Budget estimate for the In-lieu Agreement was set at \$156,000 based on the 2015 actual cost.

Recommendation

Authorize Advisor to process EMWD invoice for the 2016 In-lieu Agreement for \$185,919.25.





EMWD Update

Joe Mouawad and Michael Nusser February 27, 2017

Agenda

- Status of Repairs to Damage at IRRP & Grant
- Update on Soboba Recharge & River Diversions
- Enhanced Groundwater Replenishment Program Public Outreach

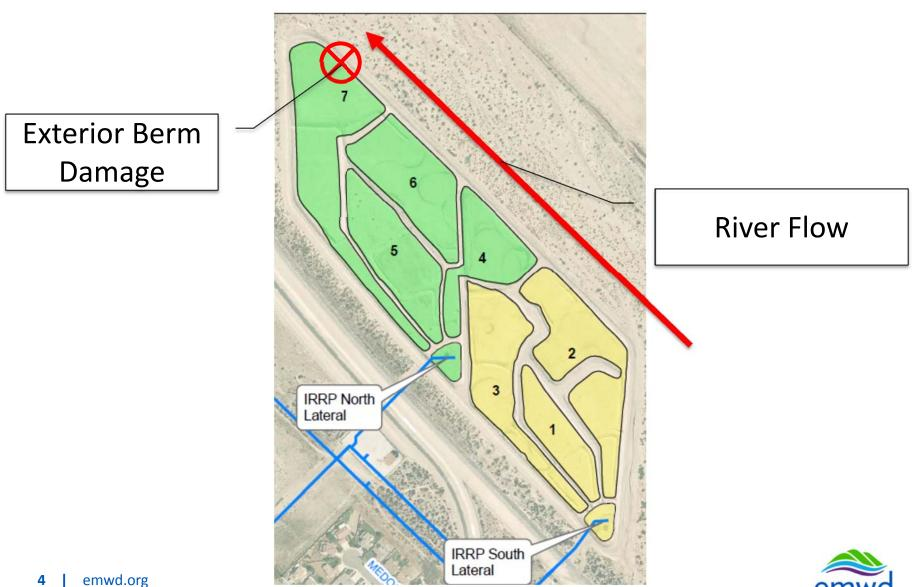




Status of Repairs to Damage at IRRP & Grant



Damage at North End of IRRP Ponds from River Flows




Damage at North End of IRRP Ponds from River Flows



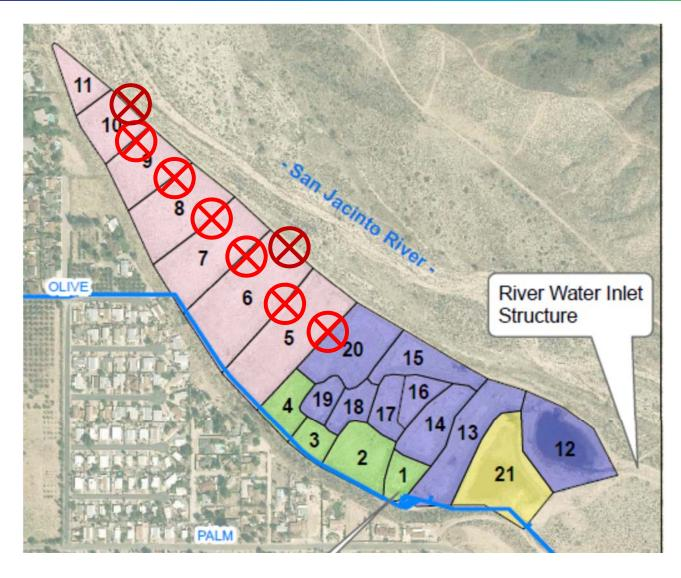


Damage at North End of IRRP Ponds from River Flows





Damage to Berms at Grant due to Berm Breach





Damage to Berms at Grant due to Berm Breach





Damage to Berms at Grant due to Berm Breach





























Update on Soboba Recharge & River Diversions



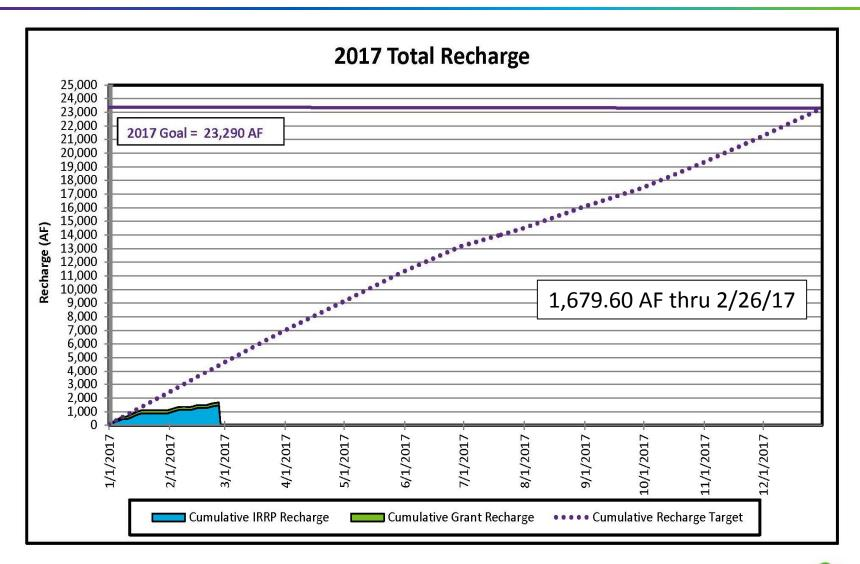
Soboba Recharge and River Diversion Summary

Weekly Imported Raw Water Recharge Report Weekly Recharge Summary (02/06/17 - 02/12/17)								
Weekly Average Flow (gpm)	0.00	5,996.56	5,996.56	Recharge to Meet Monthly Goal (AF)	500.00	1,128.00	1,628.00	
Weekly Total Recharge (AF)	0.00	185.50	185.50	Minimum Rate to Meet Monthly Goal (gpm)	37,714	85,083	122,798	
Monthly Total Recharge (AF)	0.00	572.00		Monthly Goal (cfs)	84.0	189.6	273.6	
Annual Total Recharge (AF)	220.40	1,459.20		Recharge to Meet Annual Goal (AF)	4,279.6	17,330.8	21,610.4	
Monthly Recharge Goal (AF)	500	1,700		Minimum Rate to Meet Annual Goal (gpm)		12,692	15,826	
Annual Recharge Goal (AF)	4,500	18,790	23,290	Minimum Rate to Meet Annual (cfs)	7.0	28.3	35.3	

Weekly Surface Water Diversion Report							
Weekly Diversion Summary (02/20/17 - 02/26/17)							
Weekly Total Diversion (AF)	12.83	Annual Total Diversion (AF) *	859.88				
Weekly Average Flow (gpm)	415	Maximum Annual Diversion (AF) *	5,760.00				
Weekly Average Flow (cfs)	0.92	Remaining Diversions (AF)	4,900.12				
* Annual Total calculated from November 1 - June 30 each year based on state license to divert a maximum of 5,760 AF during this period. Diversions are not permitted between July 1 - October 31 each year. The SBKR Bridge must be in place by July 1 each year.							

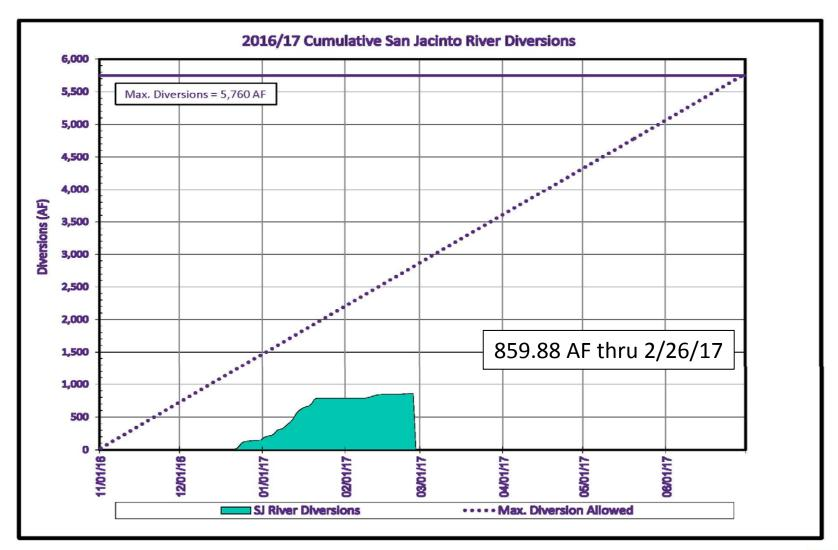


Soboba Recharge to Date for 2017





Grant River Diversions from 11/1/16 to 2/26/17

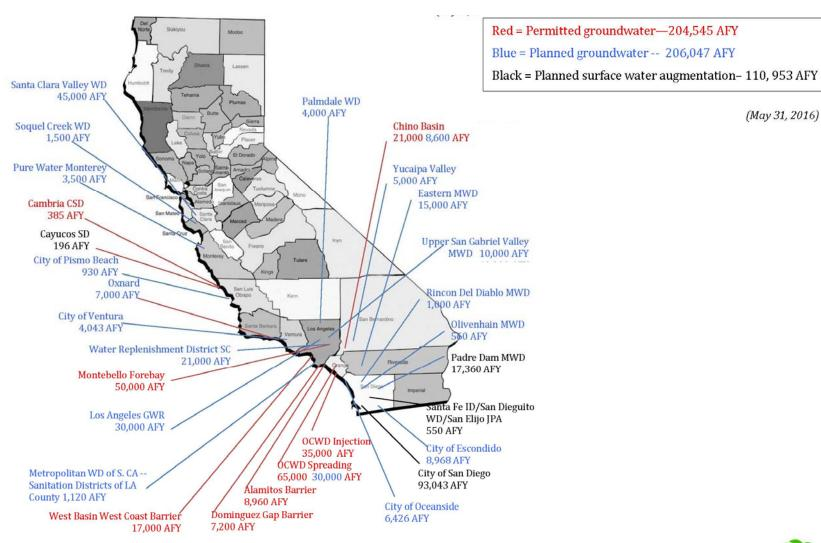






Enhanced Groundwater Replenishment Program Public Outreach

California Potable Reuse Projects





Community Outreach

- Agency presentations
- Survey to gauge public awareness
- Individual meetings with stakeholders
- Community presentations
- **Newsletters**
- Website
- Social media posts
- **Email updates**
- Facility tours







Enhanced Groundwater Replenishment Program Schedule

Water Banking/Conjunctive Use

CEQA/Permitting

Design

Construction - Recharge Facilities

Construction - Phase 1 Wells

Agreement with Hemet-San Jacinto Watermaster

Potable Reuse

Preliminary Design

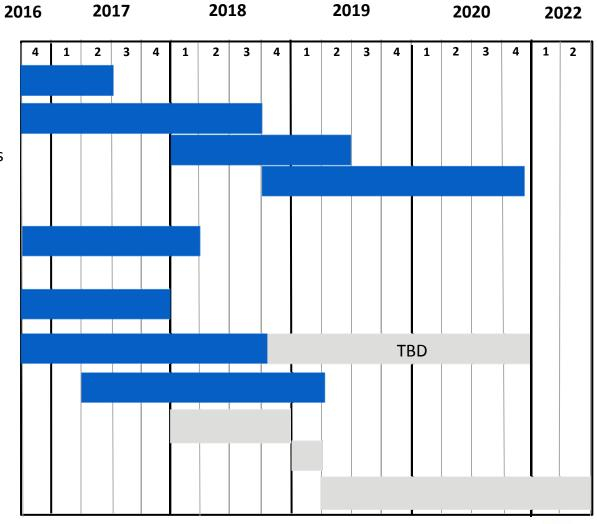
Public Outreach

CEQA and Permitting

Final Design (TBD) (1)

Bidding & Award (TBD) (1)

Construction (TBD) (1)









Contact Information

Joe Mouawad, P.E. Assistant General Manager of Planning, Engineering and Construction (951) 928-3777 Ext. 4463 mouawadj@emwd.org Mike Nusser Water Resources Planning Manager (951) 928-3777 Ext. 4514 nusserm@emwd.org